

The twin heated plate dispenser forms part of the Glide range of mobile dining carts - a choice

of cold, hot & ambient commercial catering carts that combine to form a food severy counter

worktop. Each spring loaded dispenser section is adjusted by lifting the four plate guide rods

The springs keep the plates below rising to the top of the dispenser, as top plates are removed.

Each plate storage section is supplied with a stackable polycarbonate lid, for use during the

plate heating process - to retain heat within the dispenser. The front/ side base panels are in

The dispenser has lockable castors and control panel to operator side. It is supplied with a 3m

The dispenser heats plates by use of a thermostat knob & fan assisted heating, which controls

the internal air at a max. temperature of 85 degrees C. A neon power on/off switch is also fitted

leathergrain plastisol steel, colour merlin grey (BS 18B25), operator side panel is s/steel

The dispenser has two spring loaded, self levelling plate storage sections within a s/steel

inwards/ outwards, to enable the storage of various diameter plates, between 8"-12

(205mm-305mm) with a total capacity of 88 -106 plates, depending on type.

Springs can be easily removed to facilitate smaller and lighter weight plates.

**HEIGHT OPTIONS** 

Low Height Model (Glide Junior). 850mm or 800mm high options for junior/ primary use



Download All Technical Drawings From www.cedfabsltd.co.uk

## FEATURES

#### Model Type.

The Glide heated plate dispenser is a mobile, self levelling, spring loaded plate dispenser with internal fan assisted heating element, full front/ side fascia panels & s/steel worktop. Heating is controlled by thermostat knob (max 85 deg C). The dispenser has two storage sections - total capacity of 88 -106 plates, depending on type. These can be adjusted for 8"-12" (205mm-305mm) diameter plates. The dispensers lift out so springs can be removed, to allow for using the dispenser with smaller and lighter plates.

#### Model Dimensions.

The twin plate dispenser base is 2-1Gn (825mm) long x 700mm (D), 900mm (H) & has locking heavy duty castors.

#### Model Finishes.

Base and outer end panels in plastisol steel, colour merlin grey. The dispenser worktop is made from 304 gd s/steel & other external surfaces are in 430gd.s/steel.

#### Low Maintenance.

Easy, cleanable surfaces and a durable design ensure low maintenance for users.

#### Finishes & Options.

The heated plate dispenser can be customised with many accessories such as tray slides, tray rails, colour finishes and low height versions for junior/ primary age use.

A wall sited version of the heated plate dispenser is also available, for alcoves or recesses, c/w front facing controls, low heights options & colour finishes for base panels & sides. (See separate model GWSHPD2).

#### Power Supply.

The cupboard is fitted with a 3m lead &13 amp UK plug (13A 230v 50Hz). The unit has a 1.4kW electrical supply.

# Equipment Conformity. CE & UKCA Certified equipment.

#### Temperature Controls.

The fan assisted heated plate dispenser features a thermostat control. Mains power is operated by individual neon indicator switch.

# ACCESSORIES & FINISHES

Folding Steel Solid or Tubular Tray Slides. Drop down tray rails or slides + 40mm (d) height = (h) - 55mm.

#### Selection Of Colour Finishes To Bases.

ABOUT

solution as unique as your requirements!

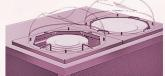
lead and a 13A UK plug top (0.75 Kw).

11 alternative choices of durable steel, colour & wood effect for the external front/ side base panels.





Plate Heating Power



205 & 305 mm (8" & 12") plate storage shown

# Customer Side Operator Side

# **Glide Twin Heated Plate Dispenser**

**Total Power** Depth With Tray Weight **Capacity Dimensions** (kW) (Gn)  $(L \times D \times H mm)$ Slide Up/ Down (kg) 825 x 700 x 900 1000/ 740mm 1.4 GHPD2 Glide 2x Heated Plate Dispenser 2-1

Model Description. (GHPD2) Glide heated twin plate dispenser trolley, s/steel worktop, spring loaded self levelling, adjustable to suit 205-305mm (diam) 8-12" plates, plate dispenser has fan assisted heating, thermostat control (max 85 deg C) & neon mains power on/off switch to operator side, 825(I) x 700(d) x 900mm(h), total capacity 88 -106 plates, depending on type, c/w polycarbonate lids, removable dispensers for weight (spring) adjustment, customer front/side base panels in leathergrain plastisol steel, colour merlin grey (BS 18B25), operator side rear panel in s/steel, lockable castors, 13A UK plug top, spiral lead, 1.4kw.

(kg)

2

(kg)

\*For best performance always keep polycarbonate lids on when heating plates prior to serving\*



#### Glide S/Steel Folding Tubular Tray Rail


Code Description Capacity Dimensions  $(L \times D \times H mm)$ (Gn)

GTTS2 Glide S/Steel Drop Down Tray Rail 2-1 Gn 825 x 298 x (base-55)

## For 2x Heated Plate Dispenser

Weight Option Description.

S/steel tubular tray rail, 304 gd. Ø25 tube, drop down bracket type, up position depth + 298 mm to base unit, down position depth + 40mm to base unit. Trayslide height = base unit (h) - 55mm.



Tel: 01254 238 282

# Glide S/Steel Folding Solid Tray Slide

Code Description Capacity Dimensions (Gn)  $(L \times D \times H mm)$ 

GSTS2 Glide S/Steel Drop Down Solid Tray Slide 2-1Gn 825 x 302 x (base-55)

For 2x Heated Plate Dispenser

S/steel solid tray slide, drop down bracket type. up position depth + 302 mm to base unit, down position depth + 40mm to base unit. Trayslide height = base unit (h) - 55mm.

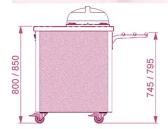
CED Fabrications Limited (Head Office), Units A1-A4 Falcon Court Clayton Business Park, Clayton-Le-Moors, Hyndburn, Lancashire BB5 5JD Weight Option Description.



# **Heated Twin Plate** Dispenser

# OPTIONS, FINISHES, & POPULAR MODEL CODES





#### Low Height Model (Glide Junior) - 800/850mm (h)

Code	Description	Base Height (mm)	Optional Tray Slide Height (mm)
G800H**	Glide Base Unit 800mm Height	800	745
G850H	Glide Base Unit 850mm Height	850	795

<sup>\*\*</sup>G800H Bespoke Option (With Extended lead Time)

## For 2x Heated Plate Dispenser

Option Description.

Lower height option codes for junior/ primary use.

\*\*800mm (h) base unit, c/w 100mm lockable castors. (Optional trayslide height becomes 745mm high)\*\* 850mm (h) base unit, c/w 100mm lockable castors. (Optional trayslide height becomes 795mm high).

## Colour Finishes To Base Panels (Front & Sides)

11 choices of leathergrain plastisol steel colours/ wood effect laminated steel for front fascia panel/ external ends.



Model GHPD2 Option GGRENCHA2 Shown



Ocean Blue (BS 18C37)						
Code	Description	Capacity				
GBLUECHA2	Glide Blue Fascia - Heated	2-1Gn				



Capacity GGREYCHA2 Glide Grey Fascia - Heated 2-1Gn



White (BS 00E55)

Code Description Capacity GWHITCHA2 Glide White Fascia - Heated





Satin S/Steel (430 gd.) Description

Capacity GSSTLCHA2 Glide S/Steel Fascia - Heated 2-1Gn

For 2x Heated Plate Dispenser



Forest Green/Heritage (RAL 6002)

Description Capacity Code GGRENCHA2 Glide Green Fascia - Heated 2-1Gn

Capacity





Black (BS 00E53)

Code Description Capacity GBLAKCHA2 Glide Black Fascia - Heated 2-1Gn

**Wood Grain Effect Panels DL76 Beech Finish** Code Capacity Description GBEECCHA2 Glide Beech Fascia - Heated 2-1Gn



**Wood Grain Effect Panels DL84 Oak Finish** 

Description Capacity Code GOAKCHA2 Glide Oak Fascia - Ambient 2-1Gn



# Glide 2x Heated Plate Dispenser

Model	Description	<b>Total Power</b>	
Code		(kW)	
GHPD2	Glide 2x Heated Plate Dispenser 2	2-1 Gn 1.4	

\*Requires 13A 230V Flec Socket

# Glide 2x Heated Plate Dispenser (& Colour Finish - Blue)

Model Option Description **Total Power** Code Code (kW) GHPD2 GBLUECHA2 Heated Plate Disp.+(Blue) 2-1 Gn 1.4 \*Requires 13A 230V Elec. Socket.

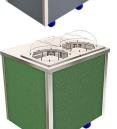


# **Glide 2x Heated Plate Dispenser** (& Tray Slide)

Model Code		Description	Total F	Power (kW)		
GHPD2	GSTS2	Heated Plate Disp. & T.Slide	2-1 Gn	1.4		
*Requires 13A 230V Elec. Socket.						

#### Glide 2x Heated Plate Dispenser (& Tray Rail)

Model Option Description **Total Power** Code Code (kW) GHPD2 GTTS2 Heated Plate Disp. & T. Rail 2-1 Gn \*Requires 13A 230V Elec. Socket.

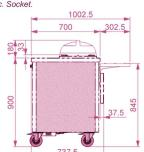


# Glide 2x Heated Plate Dispenser (& Colour Finish - Green)

Model Option Description **Total Power** Code Code (kW)

GHPD2 GGRENCHA2 Heated Plate Disp.+(Green) 2-1 Gn 1.4 \*Requires 13A 230V Elec. Socket.

#### Glide 2x Heated Plate Dispenser (& Tray Rail & Colour Finish - Red) **Model Option Option** Description Code Code Code GHPD2 GTTS2 GPREDCHA2 Hot Plate Disp./T.Rail+(Red) 2-1 1.4 \*Requires 13A 230V Elec. Socket.




**Total Power** 



Glide Hot 2x Plate Dispenser Tel: 01254 238 282

006



Glide Hot 2x Plate Disp. & Tray Rail



